
C T Y O F B A L W N

2008



B D G E S U M M A R

BUDGET MESSAGE OVERVIEW

The City of Ballwin has 2 separate budgets; a Capital Budget and an Operating Budget. The revenues and expenditures for each budget have been completely separate since 1998. Total appropriations for both 2008 budgets are \$18,687,772. This represents a \$304,831 decrease from authorized spending levels for 2007.

Our capital spending plan calls for expenditures totaling \$4,264,271. This is a \$369,738 decrease from 2007. This is primarily due to the fact that no major capital grants are expected and sales tax revenues are projected to be less than the 2007 budget. Further declines in capital spending are expected in future years unless there is a significant change in our revenues.

Of the total \$3,589,600 in budgeted 2008 Capital revenues, \$1,244,600 is legally earmarked to Parks capital and debt. The remaining revenue will be available to offset expenditures for the Administration, Police and Public Works departments, \$818,609 of which will be applied to bond debt and TIF funding.

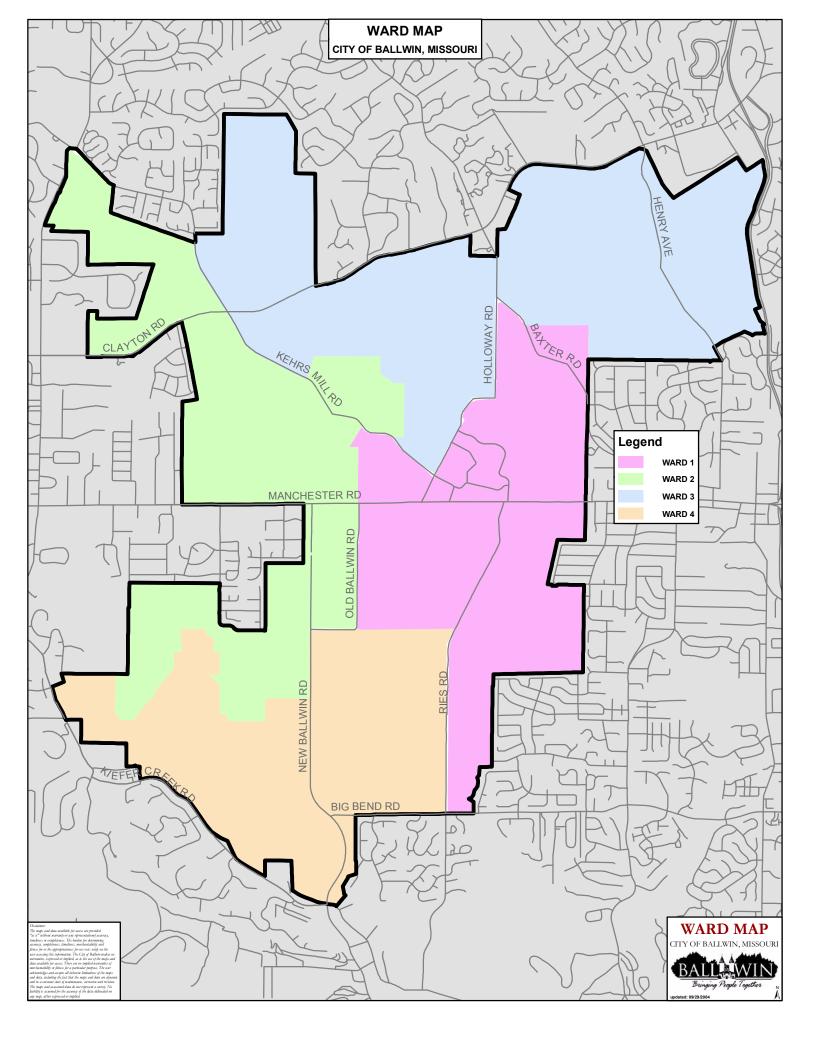
\$1,022,662 of the 2008 Capital Budget is allocated toward street improvements. A lion's share of the remainder will go for patrol car and truck replacements in the Police and Public Works Departments. \$550,000 has been set aside for access-related requirements to the Government Center and there is \$106,000 budgeted for contingency purposes.

Our 2008 Operating Budget of \$14,423,501 reflects an increase of only \$64,907 above 2007 appropriation levels. Since overall revenues are expected to decline slightly (\$213,735) from 2007 budgeted revenues, the only way we were able to achieve balance was by applying carryover funds from 2007. This outcome was made possible thanks in large part to diligent staff efforts to secure significant disaster aid reimbursement for the January ice storm as well as a recent cell phone tax settlement.

Our 12/31/07 Operating Fund cash reserves (unencumbered fund balance) is expected to be \$5.8 million or 40.7% of projected year-end expenditures.

Overall, we continue to make ends meet without significantly affecting programs or services or raising taxes. Longer term, the forecast is not optimistic unless we can garner public support to increase and diversify our revenue stream.

Walt Young Mayor



2008 CITY OF BALLWIN FACTS

Date of Incorporation: December 29, 1950

Form of Government: Mayor / Board of Aldermen / City Administrator

Population: 33,000 (approximate)

Miles of Streets: 123 miles

Police Dispatching Population: 52,600 (including City of Manchester)

Total Housing Units: 12,476

Number of Businesses: 326

Number of Employees: Police – 56 (sworn) Public Works - 34 (Full-Time) Police – General – 12 Administration - 21

Parks & Rec. - 30

SERVICES OVERVIEW

POLICE: 636-227-9636 FX: 636-207-2340 police@ballwin.mo.us Our full-service Police Department, located at 300 Park Drive (in Vlasis Park) operates 24 hours a day, seven days a week; 24 hour dispatch, investigation and patrol, Neighborhood Watch, Traffic/Speed Enforcement, Community Oriented Policing (COPS), D.A.R.E., and Are You O.K.?.

PUBLIC WORKS: 636-227-9000

FX: 636-207-2333 pw@ballwin.mo.us

The Public Works Department operates out of a complex which is also located in Vlasis Park at 200 Park Drive. The regular work hours for the Public Works Department are 7:00 a.m. – 3:30 p.m. Monday – Friday. Snow plowing, street and sign maintenance, leaf collection, mosquito fogging, street sweeping, sidewalk repair, limited storm water maintenance are provided as basic services.

PARKS: 636-227-8950 FX: 636-207-2330 pointe@ballwin.mo.us The Parks Department is headquartered at The Pointe At Ballwin Commons Community Center, located at #1 Ballwin Commons Circle. Festival coordination, programming, golf, tennis, swimming, horseshoes, fitness center, facility rentals, park maintenance, street tree trimming, brush and Christmas tree pickup.

ADMINISTRATION:

636-227-8580 FX: 636-207-2320

administration@ballwin.mo.us

The Ballwin Government Center, located at 14811 Manchester Road (in Vlasis Park) is open to serve the public Monday – Friday from 8:00 a.m. – 5:00 p.m. Public relations, including publication of the resident newsletter, Personnel, occupancy/building inspections, code enforcement, planning and zoning, utility and contract coordination, licensing, revenue collection, and record keeping are functions performed at this location.

HOLIDAYS: Jan. 1 – New Years July 4 – Independence Day

Jan. 21 – Martin Luther King, Jr. Day Sept. 1 – Labor Day

Feb. 18 – President's Day

May 26 – Memorial Day

Most offices will be closed and all official meetings will be cancelled or

rescheduled on these dates.

GOVERNING INFORMATION

The Ballwin Board of Aldermen meet at 7:00 p.m. on the second and fourth Mondays of each month in the Board Room of the Donald "Red" Loehr Police & Court Center, which is located in Vlasis Park off Holloway Road.

The Board of Aldermen is a legislative group which is comprised of eight members, two from each of our four wards. The Mayor is elected at large. All serve two-year terms which are staggered. The Mayor serves as ceremonial head of the City and presiding officer at all Board Meetings.

All meetings of the Ballwin Board of Aldermen are open to the public and the building is handicapped accessible. Attendance and participation is invited and encouraged. All agendas are posted on the website.

www.ballwin.mo.us 636-227-8580 Fax: 636-207-2320 Voice Mail: 636-207-2386 + VM #

www.ballwin.mo.us 636-227-85	80 Fax: 636-207-2320 Voice Mail	: 636-207-23	386 + VIVI #
NAME	CONTACT INFORMATION	WARD	TERM
Mayor Walt Young 634 Lemonwood Drive Ballwin, MO 63021	Home: 636-391-8259 Gov. Ctr: 636-207-2386 x-2016 wyoung@ballwin.mo.us	At Large	April, 2009
Alderman Tim Pogue 418 Bush Drive Ballwin, MO 63021	Home: 636-391-3591 Gov. Ctr.: 636-207-2386 x-3320 tpogue@ballwin.mo.us	1	April, 2008
Alderman Jimmy Terbrock 219 Ramsey Lane Ballwin, MO 63021	Home: 636-256-4833 Gov. Ctr.: 636-207-2386 x-3330 jterbrock@ballwin.mo.us	1	April, 2009
Alderman Kenneth W. Buermann 107 Applegate Ln. Ballwin, MO 63011	Home: 636-394-9105 Gov. Ctr.: 636-207-2386 x-3350 kbuermann@ballwin.mo.us	2	April, 2009
Alderman Jane Suozzi 164 Lucerne Place Dr. Ballwin, MO 63011	Home: 636-227-6260 Gov. Ctr.: 636-207-2386 x-3340 jsuozzi@ballwin.mo.us	2	April, 2008
Alderman James J. Robinson 203 Wildbrier Dr. Ballwin, MO 63011	Gov. Ctr.: 636-207-2386 x-3360 jrobinson@ballwin.mo.us	3	April, 2009
Alderman Frank Fleming 619 Spring Meadows Dr. Ballwin, MO 63011	Home: 636-230-8839 Gov. Ctr.: 636-207-2386 x-3370 ffleming@ballwin.mo.us	3	April, 2008
Alderman Ray Lembke 423 Gillham Ct. Ballwin, MO 63021	Home: 636-527-3596 Gov. Ctr.: 636-207-2386 x-3390 rlembke@ballwin.mo.us	4	April, 2009
Alderman Ray Kerlagon 1146 Westrun Dr. Ballwin, MO 63021	Home: 636-391-6794 Gov. Ctr.: 636-207-2386 x-3380 rkerlagon@ballwin.mo.us	4	April, 2008

City Attorney: Robert E. Jones 314-571-6825

Staff Contact: Robert A. Kuntz, City Administrator (636) 227-8580

Recording Secretary: Marie Clark

The following legal holidays are observed by the employees of the City of Ballwin: New Years Day, Martin Luther King Day, President's Day, Memorial Day, Independence Day, Labor Day, Thanksgiving and the day after, Christmas Eve Day, and Christmas Day. On these dates, the City offices are closed. Afterhour emergencies may be reported by calling (636) 527-9200. For police, fire, or ambulance emergencies, dial 911. For other information about our various programs and services, dial (636) 207-2306 any time, day or night, or visit our website at www.ballwin.mo.us.

Residents of Ballwin are afforded an equal opportunity to participate in the programs and services of the City of Ballwin regardless of race, color, religion, sex, age, disability, familial status, national origin or political affiliation. If you require an access accommodation, please call (636) 227-8580 V or (636) 227-5200 TDD or 1-800-735-2466 (Relay Missouri) no later than 5:00 p.m. on the third business day preceding the hearing.

STAFF

ADMINISTRATION (636) 227-8580 FAX: (636) 207-2320 administrator@ballwin.mo.us

Robert A. Kuntz - City Administrator

Thomas H. Aiken - Assistant City Administrator/City Planner/City Clerk

Glenda Loehr - Finance Officer

Jerry Klein - Code Enforcement Supervisor code@ballwin.mo.us
Haley Morrison - Human Resource Coordinator hr@ballwin.mo.us

Paula Reeds - Information Systems Manager

Chris Northcutt - Court Clerk

PUBLIC WORKS (636) 227-9000 FAX: (636)207-2333 pw@ballwin.mo.us

Gary R. Kramer - City Engineer/Director of Public Works

PARKS AND RECREATION (636) 227-8950 FAX: 636-207-2330 The Pointe At Ballwin Commons: pointe@ballwin.mo.us

Linda Bruer - Director of Parks and Recreation
Hedy Boone - Superintendent of Recreation
John Hoffman - Superintendent of Parks
John Hawkins - Golf Course Superintendent

Dave Furlong - Golf Pro (636) 227-1750 golf@ballwin.mo.us
Sara Jane Davis - Clubhouse Manager golf@ballwin.mo.us

Chris Nugent - Arborist

POLICE DEPARTMENT (636) 227-9636 FAX: (636) 207-2340 Police@ballwin.mo.us

Jim Biederman - Chief of Police

Steve Schicker - Captain of Field Operations / Director of Emergency Preparedness

Bobbie Saulters - Captain of Staff & Auxiliary Services

Joe Harris - Dispatch Supervisor

MUNICIPAL COURT

The Ballwin Municipal Court conducts two sessions each month. These are held on the second and fourth Tuesdays at 6:30 p.m. at the Donald "Red" Loehr Police & Court Center at 300 Park Drive.

Kathryn Koch Municipal Judge Richard Fox Prosecuting Attorney

Staff Contact Chris Northcutt, Court Clerk (636) 227-9468

HISTORICAL COMMISSION

Regular meetings of the Commission are held at 3:30 p.m. the second Tuesday of every month in the ground floor Meeting Room of the Government Center. All meetings are open to the public.

The Commission's primary function is to promote, educate, and illustrate the history of Ballwin; its exploration, settlement, development and activities.

Chairman: Helen Pisarkiewicz (636) 391-8976 Staff Contact: Linda Bruer (636) 227-2743

BALLWIN DAYS COMMITTEE

The Ballwin Days Committee meets monthly at the Ballwin Golf Club, located at 333 Holloway Road.

This committee is responsible for the preparation and coordination of the annual "Ballwin Days" festival is held the last weekend in June.

 Co-Chairman:
 Tim Vincent
 (636) 207-2388, Ext. 2

 Co-Chairman:
 Pat McDermott
 (636) 207-2388, Ext. 3

 Staff Contact:
 Linda Bruer
 (636) 227-2743

Parade Info: Dolly Cooper (636) 207-2388, Ext. 1

www.ballwin.mo.us/ballwindays

PLANNING & ZONING COMMISSION

Regular meetings of this commission are held at 7:00 p.m. in the Board Room at the Donald "Red" Loehr Police & Court Center on the first Monday of each month. All meetings are open to the public.

This 11-member group is responsible for the review of all proposals for zoning ordinance changes, Special Use Exceptions, subdivisions, site plan reviews and comprehensive planning. A public hearing is held and recommendations on such matters (findings) are then passed on to the Board of Aldermen.

Chairman: Mike Wind

Staff Contact: Thomas Aiken, City Planner (636) 227-8580

Recording Secretary: Linda Belcher

BOARD OF ADJUSTMENT

Meetings of the Board of Adjustment are scheduled for 7:00 p.m. on the third Thursday of each month, subject to petitions, and are held in the Board Room of the Police Department.

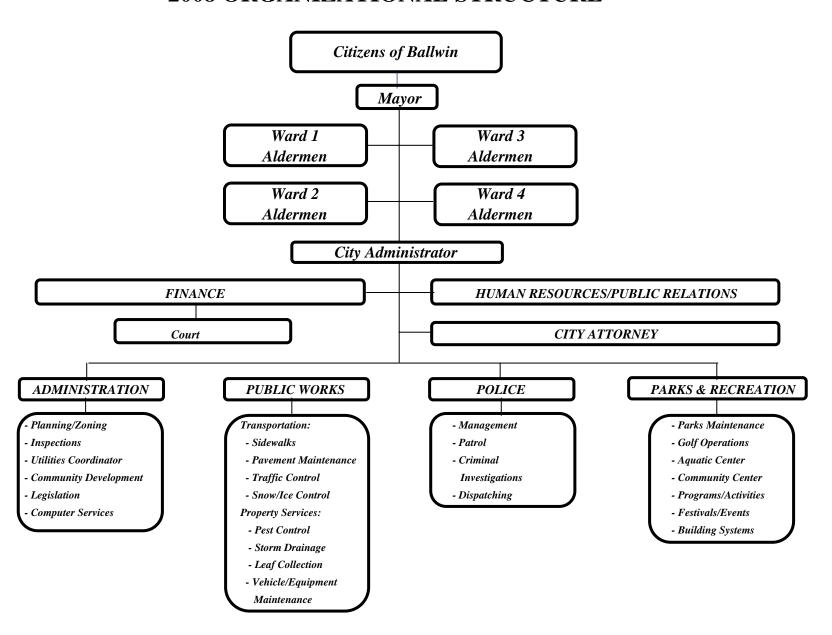
This 5-member Board is charged with the responsibility of reviewing appeals from private citizens regarding the enforcement of the Zoning Ordinance, Housing Code and Building Code as they apply to unique circumstances of individual properties.

Chairman: Lori Willis

Staff Contact: Jerry Klein, Code Enforcement Supervisor (636) 227-8580

Recording Secretary: Marie Clark

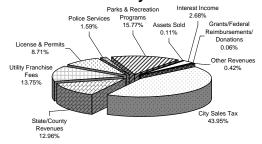
CITY OF BALLWIN 2008 ORGANIZATIONAL STRUCTURE



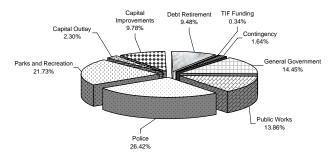
BALLWIN COMBINED BUDGETS

The 2008 Operating and Capital Budgets provide public services and capital improvement projects for the City of Ballwin. The budgets define the revenues that the City anticipates collecting and the expenses it expects to incur during the fiscal year of January 1 - December 31, 2008. The combined budgets total \$18,687,772. The graphs below help illustrate revenues, expenditures and detail capital improvements for the 2008 year.

Where The Money Comes From



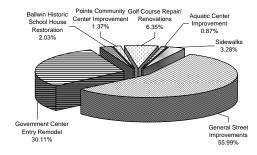
Where The Money Goes



Source	Re	venues
City Sales Tax	\$	7,736,000
State/County Revenues	\$	2,281,000
Utility Franchise Fees	\$	2,421,250
Licenses & Permits	\$	1,532,500
Police Services	\$	279,263
Parks & Recreation Programs	\$	2,775,425
Assets Sold	\$	20,000
Interest Income	\$	471,445
Grants/Federal Reimbursements/Donations	\$	10,600
Other Revenues	\$	75,000
Total:	\$	17,602,483

<u>Functions</u>	<u>Ex</u>	penses
General Government	\$	2,701,131
Public Works	\$	2,591,006
Police	\$	4,937,522
Parks and Recreation	\$	4,060,972
Capital Outlay	\$	430,365
Capital Improvements	\$	1,826,662
Debt Retirement	\$	1,770,716
TIF Funding	\$	62,870
Contingency	\$	306,528
	Total: \$	18,687,772

Capital Improvements



Type of Improvement	Cost	
Government Center Entry Remodel	\$	550,000
Ballwin Historic School House Restoration	\$	37,000
Pointe Community Center Improvements	\$	25,000
Golf Course Repair/Renovations	\$	116,000
Aquatic Center Improvement	\$	16,000
Sidewalks	\$	60,000
General Street Improvements	\$	1,022,662
Total:	\$	1,826,662

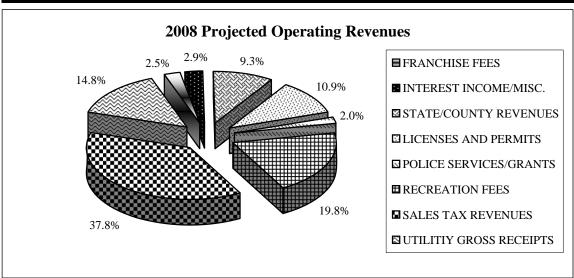
Operating Fund 2004-2008

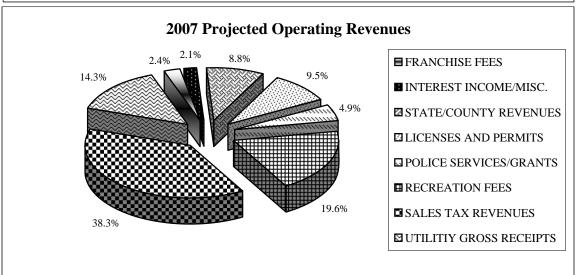


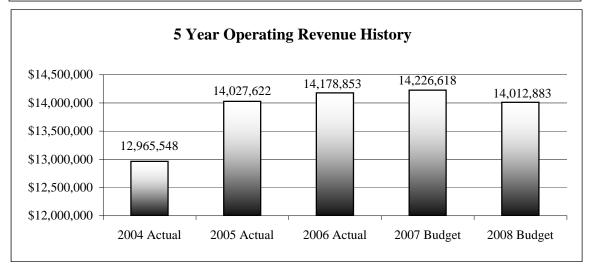
Operating Budget 2007 - 2008

REVENUES		<u>2007</u>	2008
FRANCHISE FEES		\$346,000	\$353,000
INTEREST INCOME/MISC.		\$305,179	\$403,445
STATE/COUNTY REVENUES		\$1,245,976	\$1,301,000
LICENSES AND PERMITS		\$1,351,400	\$1,532,500
POLICE SERVICES/GRANTS		\$698,553	\$279,263
RECREATION FEES		\$2,789,510	\$2,775,425
SALES TAX REVENUES		\$5,450,000	\$5,300,000
UTILITIY GROSS RECEIPTS	_	\$2,040,000	\$2,068,250
	TOTAL:	\$14,226,618	\$14,012,883
EXPENSES			
ADMINISTRATION		\$2,724,273	\$2,814,001
PARKS AND RECREATION		\$3,940,470	\$4,060,972
POLICE		\$5,158,511	\$4,937,522
PUBLIC WORKS	_	\$2,535,340	\$2,611,006
	TOTAL:	\$14,358,594	\$14,423,501

Operating Revenues







Revenue Operating Budget 2008

Revenue Actual Revenue Budget Revenue Projected		2006 Total	2007 Total	2008 Total
Sales Tax Revenues SALES TAX \$4,519,954.41 \$4,700,000.00 \$4,600,000.00 IIF 2A SALES TAX \$280,320.41 \$350,000.00 \$300,000.00 S400,000.00 Utility Gross Receipts GAS GROSS RECEIPTS \$667,443.75 \$700,000.00 WATER GROSS RECEIPTS \$146,345.95 \$150,000.00 \$3800,000.00 ITELEPHONE GROSS RECEIPTS \$146,345.95 \$150,000.00 \$3800,000.00 \$360,000 \$360,000.00 \$360,000.00 \$360,000.00 \$360,000.00 \$360,000.00 \$360,000.00 \$360,000.00 \$360,000.00 \$360,000.00 \$360,000 \$360,000.00 \$360,000.00 \$360,000.00 \$360,000.00 \$360,000 \$360,000.00 \$360,000.00 \$360,000.00 \$360,000.00 \$360,000.00 \$360,000.00 \$360,000.00 \$360,000.00 \$360,000.00 \$360,000 \$360,000.00 \$360,000 \$360,000.00	Operating Revenues			
Sales Tax Revenues SALES TAX	operating Revenues	Revenue netual	Revenue Buuget	
SALES TAX \$4,519,954.41 \$4,700,000.00 \$4,600,000.00 TIF 2A SALES TAX \$280,320.41 \$350,000.00 \$300,000.00 PARKS SALES TAX \$323,220.02 \$400,000.00 \$400,000.00 Utility Gross Receipts \$667,443.75 \$700,000.00 \$700,000.00 WATER GROSS RECEIPTS \$146,345.95 \$150,000.00 \$394,000.00 TELEPHONE GROSS RECEIPTS \$294,946.10 \$350,000.00 \$394,000.00 TIF 2A UTILITY GROSS RECEIPTS \$753,232.13 \$840,000.00 \$800,000.00 TIF 2A UTILITY GROSS RECEIPTS \$0.00 \$0.00 \$14,250.00 Franchise Fees CABLE TV FRANCHISE FEES \$293,740.09 \$292,000.00 \$299,000.00 TOWER FRANCHISE FEES \$67,294.31 \$54,000.00 \$54,000.00 Licenses, Permits and Fines BUSINESS LICENSES \$477,154.07 \$470,000.00 \$475,000.00 CONTRACTORS LICENSES \$14,633.00 \$13,700.00 \$26,500.00 LIQUOR LICENSES \$14,633.00 \$13,700.00 \$14,500.00 PETITION FEES \$37,134.68 \$				Trojecteu
TIF 2A SALES TAX \$280,320.41 \$350,000.00 \$300,000.00 PARKS SALES TAX \$323,220.02 \$400,000.00 \$400,000.00 \$400,000.00 \$400,000.00 \$400,000.00 \$400,000.00 \$400,000.00 \$400,000.00 \$400,000.00 \$700,000.00 \$700,000.00 \$700,000.00 \$700,000.00 \$700,000.00 \$700,000.00 \$700,000.00 \$700,000.00 \$160,000 \$160,000.00				
PARKS SALES TAX \$323,220.02 \$400,000.00 \$400,000.00 Utility Gross Receipts GAS GROSS RECEIPTS \$667,443.75 \$150,000.00 \$160,000.00 ELECTRIC GROSS RECEIPTS \$294,946,10 \$350,000.00 \$394,000.00 ELECTRIC GROSS RECEIPTS \$753,232.13 \$840,000.00 \$800,000.00 ELECTRIC GROSS RECEIPTS \$753,232.13 \$840,000.00 \$800,000.00 ELECTRIC GROSS RECEIPTS \$0.00 \$0.00 \$14,250.00 Franchise Fees CABLE TV FRANCHISE FEES \$293,740.09 \$292,000.00 \$299,000.00 Licenses, Permits and Fines BUSINESS LICENSES \$477,154.07 \$470,000.00 \$2475,000.00 LIQUOR LICENSES \$146,330.00 \$13,700.00 \$2475,000.00 PETITION FEES \$37,134.68 \$22,000.00 \$22,000.00 APARTMENT INSPECTIONS \$61,570.00 \$57,000.00 \$57,000.00 COMBRICIAL INSPECTIONS \$19,380.00 \$21,000.00 \$22,000.00 COMBRICIAL INSPECTIONS \$2,500.00 \$2,500.00 \$2,500.00 \$350.00 BULDING PERMITS \$405.00 \$300.00 \$75,000.00 CONTRACTED BUILDING PERMITS \$2,090.00 \$25,000.00 \$25,000.00 \$25,000.00 \$350.00 BULDING PERMITS \$20,000.00 \$25,000.00 \$350.00 BULDING PERMITS \$20,000.00 \$350.00 \$350.00 BULDING PERMITS \$30,092.50 \$25,000.00 \$25,000.00 \$25,000.00 \$25,000.00 \$350.00 BEMOLITION PERMITS \$30,092.50 \$25,000.00 \$350.00 S16,000.00 S16,000.00 SELONO.00				
Utility Gross Receipts Section 1 \$667,443.75 \$700,000.00 \$700,000.00 WATER GROSS RECEIPTS \$146,345.95 \$150,000.00 \$160,000.00 ELECTRIC GROSS RECEIPTS \$294,946.10 \$350,000.00 \$394,000.00 ELECTRIC GROSS RECEIPTS \$753,232.13 \$840,000.00 \$800,000.00 TIF 2A UTILITY GROSS RECEIPTS \$0.00 \$0.00 \$14,250.00 Franchise Fees \$0.00 \$14,250.00 \$14,250.00 Franchise Fees \$293,740.09 \$292,000.00 \$299,000.00 TOWER FRANCHISE FEES \$67,294.31 \$54,000.00 \$299,000.00 Licenses, Permits and Fines BUSINESS LICENSES \$477,154.07 \$470,000.00 \$475,000.00 CONTRACTORS LICENSES \$25,460.00 \$23,000.00 \$26,500.00 LIQUOR LICENSES \$14,633.00 \$13,700.00 \$41,500.00 PETITION FEES \$37,134.68 \$22,000.00 \$22,000.00 HOUSING INSPECTIONS \$61,570.00 \$57,000.00 \$27,000.00 COMMERCIAL INSPECTIONS \$1,380.00 \$21,000.00 \$22,000.00			· · · · · · · · · · · · · · · · · · ·	·
GAS GROSS RECEIPTS \$667,443.75 \$700,000.00 \$700,000.00 WATER GROSS RECEIPTS \$146,345.95 \$150,000.00 \$160,000.00 TELEPHONE GROSS RECEIPTS \$294,946.10 \$350,000.00 \$394,000.00 TIF 2RUTHLY GROSS RECEIPTS \$753,232.13 \$840,000.00 \$800,000.00 TIF 2RUTHLY GROSS RECEIPTS \$0.00 \$0.00 \$14,250.00 Franchise Fees CABLE TV FRANCHISE FEES \$293,740.09 \$292,000.00 \$299,000.00 TOWER FRANCHISE FEES \$67,294.31 \$54,000.00 \$54,000.00 Licenses, Permits and Fines BUSINESS LICENSES \$477,154.07 \$470,000.00 \$475,000.00 CONTRACTORS LICENSES \$25,460.00 \$23,000.00 \$26,500.00 LIQUOR LICENSES \$14,633.00 \$13,700.00 \$14,500.00 PETITION FEES \$37,134.68 \$22,000.00 \$22,000.00 HOUSING INSPECTIONS \$61,570.00 \$57,000.00 \$22,000.00 COMMERCIAL INSPECTIONS \$19,380.00 \$21,000.00 \$22,000.00 COMMERCIAL INSPECTIONS \$2,500.00 \$2,500.00 \$2,500.00 COMMERCIAL INSPECTIONS \$2,500.00 \$2,500.00 \$350.00 \$350.00 S00.00 \$350.00 \$350.00 S00.00 \$35	PARKS SALES TAX	\$323,220.02	\$400,000.00	\$400,000.00
WATER GROSS RECEIPTS \$146,345.95 \$150,000.00 \$160,000.00 TELEPHONE GROSS RECEIPTS \$294,946.10 \$350,000.00 \$394,000.00 ELECTRIC GROSS RECEIPTS \$753,232.13 \$840,000.00 \$800,000.00 TIF 2A UTILITY GROSS RECEIPTS \$0.00 \$0.00 \$14,250.00 Franchise Fees CABLE TV FRANCHISE FEES \$293,740.09 \$292,000.00 \$299,000.00 TOWER FRANCHISE FEES \$67,294.31 \$54,000.00 \$54,000.00 TOWER FRANCHISE FEES \$67,294.31 \$54,000.00 \$240,000.00 TOWER FRANCHISE FEES \$67,294.31 \$54,000.00 \$2475,000.00 Licenses, Permits and Fines BUSINESS LICENSES \$477,154.07 \$470,000.00 \$475,000.00 CONTRACTORS LICENSES \$25,460.00 \$23,000.00 \$26,500.00 LIQUOR LICENSES \$14,633.00 \$13,700.00 \$14,500.00 FORTHURLY FOR THE STAN FEES \$37,134.68 \$22,000.00 \$22,000.00 HOUSING INSPECTIONS \$61,570.00 \$57,000.00 \$22,000.00 APARTMENT INSPECTIONS \$19,380.00 \$21,000.00 \$22,000.00 COMMERCIAL INSPECTIONS \$2,500.00 \$22,000.00 \$22,000.00 COMMERCIAL INSPECTIONS \$2,500.00 \$25,000.00 \$350.00 S25,000.00 COMMERCIAL INSPECTIONS \$2,500.00 \$25,000.00 \$350.00 S25,000.00 COMMERCIAL PERMITS \$405.00 \$300.00 \$350.00 S25,000.00 COMMERCIAL PERMITS \$20,000.00 \$25,000.00 \$25,000.00 COMMERCIAL PERMITS \$20,000.00 \$25,000.00 \$1,000.00 PLUMBING PERMITS \$20,000.00 \$75,000.00 \$25,000.00 S10,000 \$10,000.00 PLUMBING PERMITS \$20,000.00 \$25,000.00 \$25,000.00 S10,000 \$25,000.00 S10,000 \$350.00 \$				
TELEPHONE GROSS RECEIPTS	GAS GROSS RECEIPTS	\$667,443.75	\$700,000.00	\$700,000.00
ELECTRIC GROSS RECEIPTS \$753,232.13 \$840,000.00 \$800,000.00 TIF 2A UTILITY GROSS RECEIPTS \$0.00 \$0.00 \$14,250.00 \$Franchise Fees \$293,740.09 \$292,000.00 \$299,000.00 TOWER FRANCHISE FEES \$67,294.31 \$54,000.00 \$54,000.00 \$10.00	WATER GROSS RECEIPTS	\$146,345.95	\$150,000.00	\$160,000.00
TIF 2A UTILITY GROSS RECEIPTS \$0.00 \$0.00 \$14,250.00 Franchise Fees CABLE TV FRANCHISE FEES \$293,740.09 \$292,000.00 \$299,000.00 TOWER FRANCHISE FEES \$67,294.31 \$54,000.00 \$54,000.00 Licenses, Permits and Fines BUSINESS LICENSES \$477,154.07 \$470,000.00 \$475,000.00 CONTRACTORS LICENSES \$25,460.00 \$23,000.00 \$26,500.00 LIQUOR LICENSES \$14,633.00 \$13,700.00 \$14,500.00 PETITION FEES \$37,134.68 \$22,000.00 \$22,000.00 HOUSING INSPECTIONS \$61,570.00 \$57,000.00 \$22,000.00 APARTMENT INSPECTIONS \$19,380.00 \$21,000.00 \$22,000.00 COMMERCIAL INSPECTIONS \$19,380.00 \$21,000.00 \$22,000.00 COUPLANCY PERMITS \$405.00 \$300.00 \$350.00 S00.00 S00	TELEPHONE GROSS RECEIPTS	\$294,946.10	\$350,000.00	\$394,000.00
CABLE TV FRANCHISE FEES \$293,740.09 \$292,000.00 \$299,000.00 TOWER FRANCHISE FEES \$67,294.31 \$54,000.00 \$54,000.00 Licenses, Permits and Fines BUSINESS LICENSES \$477,154.07 \$470,000.00 \$475,000.00 CONTRACTORS LICENSES \$25,460.00 \$23,000.00 \$26,500.00 LIQUOR LICENSES \$14,633.00 \$13,700.00 \$14,500.00 PETITION FEES \$37,134.68 \$22,000.00 \$22,000.00 HOUSING INSPECTIONS \$61,570.00 \$57,000.00 \$57,000.00 APARTMENT INSPECTIONS \$19,380.00 \$21,000.00 \$22,000.00 COMMERCIAL INSPECTIONS \$2,500.00 \$2,500.00 \$25,000.00 COUPANCY PERMITS \$405.00 \$300.00 \$350.00 BUILDING PERMITS \$95,795.00 \$65,000.00 \$75,000.00 CONTRACTED BUILDING PERMITS \$2,090.00 \$25,000.00 \$25,000.00 DEMOLITION PERMITS \$2,000.00 \$25,000.00 \$25,000.00 DEMOLITION PERMITS \$30,092.50 \$25,000.00 \$25,000.00 SIGN PERMITS \$4,270.00 \$35,000.00 \$350.00 SIGN PERMITS \$4,270.00 \$35,000.00 \$35,000.00 FENCE PERMITS \$4,270.00 \$35,000.00 \$35,000.00 REINSPECTION FEES \$150.00 \$100.00 \$350.00 EXCAVATION PERMITS - OTHERS \$30,809.34 \$15,000.00 \$51,000.00 EXCAVATION PERMITS - OTHERS \$30,809.34 \$15,000.00 \$51,000.00 EXCAVATION PERMITS - UTILITIE \$0.00 \$0.00 \$6,840.00 SITE/GRADING PERMITS \$800.00 \$350.00 \$350.00 MISCELLANEOUS PERMITS \$450.00 \$350.00 \$350.00 MISCELLANEOUS PERMITS \$450.00 \$350.00 \$350.00 Interest Income BANK ACCOUNT INTEREST \$134,186.68 \$120,000.00 \$165,000.00	ELECTRIC GROSS RECEIPTS	\$753,232.13	\$840,000.00	\$800,000.00
CABLE TV FRANCHISE FEES \$293,740.09 \$292,000.00 \$299,000.00 TOWER FRANCHISE FEES \$67,294.31 \$54,000.00 \$54,000.00 Licenses, Permits and Fines BUSINESS LICENSES \$477,154.07 \$470,000.00 \$475,000.00 CONTRACTORS LICENSES \$25,460.00 \$23,000.00 \$26,500.00 LIQUOR LICENSES \$14,633.00 \$13,700.00 \$14,500.00 PETITION FEES \$37,134.68 \$22,000.00 \$22,000.00 HOUSING INSPECTIONS \$61,570.00 \$57,000.00 \$57,000.00 APARTMENT INSPECTIONS \$19,380.00 \$21,000.00 \$22,000.00 OCCUPANCY PERMITS \$405.00 \$300.00 \$350.00 OCCUPANCY PERMITS \$405.00 \$300.00 \$350.00 BUILDING PERMITS \$405.00 \$300.00 \$350.00 CONTRACTED BUILDING PERMITS \$2,090.00 \$0.00 \$1,200.00 MECHANICAL PERMITS \$2,990.00 \$25,000.00 \$25,000.00 DEMOLITION PERMITS \$30,092.50 \$25,000.00 \$25,000.00 PLUMBING PERMITS \$4,270.00	TIF 2A UTILITY GROSS RECEIPTS	\$0.00	\$0.00	\$14,250.00
TOWER FRANCHISE FEES \$67,294.31 \$54,000.00 \$54,000.00 \ \ \ \ \ \ \ \ \ \ \ \ \ \ \ \ \	Franchise Fees			
Licenses, Permits and Fines	CABLE TV FRANCHISE FEES	\$293,740.09	\$292,000.00	\$299,000.00
BUSINESS LICENSES \$4477,154.07 \$470,000.00 \$475,000.00 CONTRACTORS LICENSES \$25,460.00 \$23,000.00 \$26,500.00 LIQUOR LICENSES \$14,633.00 \$13,700.00 \$14,500.00 PETITION FEES \$37,134.68 \$22,000.00 \$22,000.00 HOUSING INSPECTIONS \$61,570.00 \$57,000.00 \$22,000.00 APARTMENT INSPECTIONS \$19,380.00 \$21,000.00 \$22,000.00 COMMERCIAL INSPECTIONS \$2,500.00 \$2,500.00 \$25,000.00 COUPANCY PERMITS \$405.00 \$300.00 \$350.00 S00.00 S00.00 \$1,200.00 COUNTRACTED BUILDING PERMITS \$2,090.00 \$25,000.00 \$1,200.00 CONTRACTED BUILDING PERMITS \$2,090.00 \$25,000.00 \$1,200.00 CONTRACTED BUILDING PERMITS \$20,000.00 \$25,000.00 \$25,000.00 S00.00 \$1,200.00 CONTRACTED BUILDING PERMITS \$20,000.00 \$25,000.00 \$25,000.00 S00.00 \$1,000.00 CONTRACTED BUILDING PERMITS \$20,000.00 \$25,000.00 \$25,000.00 S00.00 \$25,000.00 S00.00 \$25,000.00 S00.00 \$25,000.00 S00.00 \$1,000.00 CONTRACTED BUILDING PERMITS \$20,000.00 \$25,000.00 \$25,000.00 S00.00 \$25,000.00 S00.00 \$25,000.00 S00.00 \$25,000.00 S00.00 S00.00 \$25,000.00 S00.00 S00.00 \$25,000.00 S00.00 \$25,000.00 S00.00 \$25,000.00 S00.00 S00.0	TOWER FRANCHISE FEES	\$67,294.31	\$54,000.00	\$54,000.00
BUSINESS LICENSES \$4477,154.07 \$470,000.00 \$475,000.00 CONTRACTORS LICENSES \$25,460.00 \$23,000.00 \$26,500.00 LIQUOR LICENSES \$14,633.00 \$13,700.00 \$14,500.00 PETITION FEES \$37,134.68 \$22,000.00 \$22,000.00 HOUSING INSPECTIONS \$61,570.00 \$57,000.00 \$22,000.00 APARTMENT INSPECTIONS \$19,380.00 \$21,000.00 \$22,000.00 COMMERCIAL INSPECTIONS \$2,500.00 \$2,500.00 \$25,000.00 COUPANCY PERMITS \$405.00 \$300.00 \$350.00 S00.00 S00.00 \$1,200.00 COUNTRACTED BUILDING PERMITS \$2,090.00 \$25,000.00 \$1,200.00 CONTRACTED BUILDING PERMITS \$2,090.00 \$25,000.00 \$1,200.00 CONTRACTED BUILDING PERMITS \$20,000.00 \$25,000.00 \$25,000.00 S00.00 \$1,200.00 CONTRACTED BUILDING PERMITS \$20,000.00 \$25,000.00 \$25,000.00 S00.00 \$1,000.00 CONTRACTED BUILDING PERMITS \$20,000.00 \$25,000.00 \$25,000.00 S00.00 \$25,000.00 S00.00 \$25,000.00 S00.00 \$25,000.00 S00.00 \$1,000.00 CONTRACTED BUILDING PERMITS \$20,000.00 \$25,000.00 \$25,000.00 S00.00 \$25,000.00 S00.00 \$25,000.00 S00.00 \$25,000.00 S00.00 S00.00 \$25,000.00 S00.00 S00.00 \$25,000.00 S00.00 \$25,000.00 S00.00 \$25,000.00 S00.00 S00.0	Licenses, Permits and Fines			
CONTRACTORS LICENSES \$25,460.00 \$23,000.00 \$26,500.00 LIQUOR LICENSES \$14,633.00 \$13,700.00 \$14,500.00 PETITION FEES \$37,134.68 \$22,000.00 \$22,000.00 HOUSING INSPECTIONS \$61,570.00 \$57,000.00 \$57,000.00 APARTMENT INSPECTIONS \$19,380.00 \$21,000.00 \$22,000.00 COMMERCIAL INSPECTIONS \$19,380.00 \$21,000.00 \$22,000.00 COMMERCIAL INSPECTIONS \$2,500.00 \$2,500.00 \$2,500.00 COCUPANCY PERMITS \$405.00 \$300.00 \$350.00 BUILDING PERMITS \$95,795.00 \$65,000.00 \$75,000.00 CONTRACTED BUILDING PERMITS \$2,090.00 \$0.00 \$1,200.00 CONTRACTED BUILDING PERMITS \$2,090.00 \$0.00 \$1,200.00 DEMOLITION PERMITS \$2,000.00 \$700.00 \$25,000.00 PLUMBING PERMITS \$30,092.50 \$25,000.00 \$25,000.00 SIGN PERMITS \$30,092.50 \$25,000.00 \$25,000.00 FENCE PERMITS \$4,270.00 \$3,500.00 \$3,000.00 FENCE PERMITS \$4,270.00 \$3,500.00 \$3,000.00 REINSPECTION FEES \$150.00 \$100.00 \$350.00 COURT FINES \$584,559.32 \$660,000.00 \$750,000.00 EXCAVATION PERMITS \$30,809.34 \$15,000.00 \$5,160.00 EXCAVATION PERMITS \$30,809.34 \$15,000.00 \$5,160.00 EXCAVATION PERMITS \$30,809.34 \$15,000.00 \$6,840.00 SITE/GRADING PERMITS \$800.00 \$350.00 \$750.00 SOLICITATION P	· · · · · · · · · · · · · · · · · · ·	\$477.154.07	\$470,000.00	\$475,000.00
LIQUOR LICENSES \$14,633.00 \$13,700.00 \$14,500.00 PETITION FEES \$37,134.68 \$22,000.00 \$22,000.00 HOUSING INSPECTIONS \$61,570.00 \$57,000.00 \$57,000.00 APARTMENT INSPECTIONS \$19,380.00 \$21,000.00 \$22,000.00 COMMERCIAL INSPECTIONS \$2,500.00 \$2,500.00 \$2,500.00 COUPANCY PERMITS \$405.00 \$300.00 \$350.00 BUILDING PERMITS \$95,795.00 \$65,000.00 \$75,000.00 CONTRACTED BUILDING PERMITS \$2,090.00 \$0.00 \$1,200.00 CONTRACTED BUILDING PERMITS \$2,090.00 \$25,000.00 \$1,200.00 DEMOLITION PERMITS \$2,000.00 \$700.00 \$1,000.00 PLUMBING PERMITS \$30,092.50 \$25,000.00 \$25,000.00 SIGN PERMITS \$30,092.50 \$25,000.00 \$25,000.00 FENCE PERMITS \$4,270.00 \$3,500.00 \$3,000.00 FENCE PERMITS \$4,270.00 \$3,500.00 \$3,000.00 PLUMBING PERMITS \$4,270.00 \$3,500.00 \$3,000.00 FENCE PERMITS \$4,270.00 \$3,500.00 \$3,500.00 \$3,500.00 \$3,000.00 FENCE PERMITS \$4,270.00 \$3,50		·	· · · · · · · · · · · · · · · · · · ·	
PETITION FEES \$37,134.68 \$22,000.00 \$22,000.00 HOUSING INSPECTIONS \$61,570.00 \$57,000.00 \$57,000.00 APARTMENT INSPECTIONS \$19,380.00 \$21,000.00 \$22,000.00 COMMERCIAL INSPECTIONS \$2,500.00 \$22,500.00 \$2,500.00 OCCUPANCY PERMITS \$405.00 \$300.00 \$350.00 BUILDING PERMITS \$95,795.00 \$65,000.00 \$75,000.00 CONTRACTED BUILDING PERMITS \$2,090.00 \$0.00 \$1,200.00 MECHANICAL PERMITS \$25,900.00 \$25,000.00 \$25,000.00 DEMOLITION PERMITS \$2,000.00 \$700.00 \$1,000.00 PLUMBING PERMITS \$30,092.50 \$25,000.00 \$25,000.00 SIGN PERMITS \$30,092.50 \$25,000.00 \$25,000.00 FENCE PERMITS \$44,270.00 \$3,500.00 \$3,000.00 FENCE PERMITS \$44,270.00 \$3,500.00 \$3,000.00 COURT FINES \$584,559.32 \$600,000.00 \$750,000.00 EXCAVATION PERMITS \$0.00 \$0.00 \$1,000.00 \$5,160.00 EXCAVATION PERMITS \$11,564.38 \$0.00 \$11,000.00 SOLICITATION PERMITS \$800.00 \$350.00 \$750.00 SOLICITATION PERMITS \$800.00 \$350.00 \$750.00 MISCELLANEOUS PERMITS \$44,000 \$25,000.00 \$350.00 \$750.00 SOLICITATION PERMITS \$800.00 \$350.00 \$750.00 MISCELLANEOUS PERMITS \$44,000 \$250.00 \$250.00 \$350.00 \$750.00 MISCELLANEOUS PERMITS \$44,000 \$250.00 \$350.00 \$750.00 MISCELLANEOUS PERMITS \$450.00 \$250.00 \$350.00 \$750.00 MISCELLANEOUS PERMITS \$450.00 \$250.00 \$350.00 \$750.00 MISCELLANEOUS PERMITS \$44,000 \$100.0				
HOUSING INSPECTIONS \$61,570.00 \$57,000.00 \$57,000.00 APARTMENT INSPECTIONS \$19,380.00 \$21,000.00 \$22,000.00 COMMERCIAL INSPECTIONS \$2,500.00 \$22,500.00 \$2,500.00 OCCUPANCY PERMITS \$405.00 \$300.00 \$350.00 BUILDING PERMITS \$95,795.00 \$65,000.00 \$75,000.00 CONTRACTED BUILDING PERMITS \$2,090.00 \$0.00 \$1,200.00 MECHANICAL PERMITS \$25,900.00 \$700.00 \$25,000.00 DEMOLITION PERMITS \$2,000.00 \$700.00 \$1,000.00 PLUMBING PERMITS \$30,092.50 \$25,000.00 \$25,000.00 SIGN PERMITS \$8,235.00 \$7,000.00 \$8,000.00 FENCE PERMITS \$44,270.00 \$3,500.00 \$350.00 \$350.00 COURT FINES \$150.00 \$100.00 \$750,000.00 EXCAVATION PERMITS \$30,809.34 \$15,000.00 \$750,000.00 EXCAVATION PERMITS \$11,564.38 \$0.00 \$11,000.00 SOLICITATION PERMITS \$800.00 \$350.00 \$750.00 MISCELLANEOUS PERMITS \$4450.00 \$250.00 \$350.00 \$750.00 MISCELLANEOUS PERMITS \$450.00 \$250.00 \$350.00 \$100.00 \$100.00 \$100.00				
APARTMENT INSPECTIONS \$19,380.00 \$21,000.00 \$22,000.00 COMMERCIAL INSPECTIONS \$2,500.00 \$2,500.00 \$2,500.00 \$2,500.00 \$2,500.00 \$2,500.00 \$2,500.00 \$2,500.00 \$2,500.00 \$2,500.00 \$350				
COMMERCIAL INSPECTIONS \$2,500.00 \$2,500.00 \$2,500.00 OCCUPANCY PERMITS \$405.00 \$300.00 \$350.00 BUILDING PERMITS \$95,795.00 \$65,000.00 \$75,000.00 CONTRACTED BUILDING PERMITS \$2,090.00 \$0.00 \$1,200.00 MECHANICAL PERMITS \$25,900.00 \$25,000.00 \$25,000.00 DEMOLITION PERMITS \$2,000.00 \$700.00 \$1,000.00 PLUMBING PERMITS \$30,092.50 \$25,000.00 \$25,000.00 SIGN PERMITS \$8,235.00 \$7,000.00 \$8,000.00 FENCE PERMITS \$4,270.00 \$3,500.00 \$350.00 COURT FINES \$150.00 \$100.00 \$350.00 EXCAVATION PERMITS - OTHERS \$30,809.34 \$15,000.00 \$5,160.00 EXCAVATION PERMITS - UTILITIE \$0.00 \$0.00 \$6,840.00 SITE/GRADING PERMITS/FEES \$11,564.38 \$0.00 \$750.00 MISCELLANEOUS PERMITS \$450.00 \$250.00 \$350.00 Interest Income BANK ACCOUNT INTEREST \$134,186.68 \$120,000.00 <				
OCCUPANCY PERMITS \$405.00 \$300.00 \$350.00 BUILDING PERMITS \$95,795.00 \$65,000.00 \$75,000.00 CONTRACTED BUILDING PERMITS \$2,090.00 \$0.00 \$1,200.00 MECHANICAL PERMITS \$25,900.00 \$25,000.00 \$25,000.00 DEMOLITION PERMITS \$2,000.00 \$700.00 \$1,000.00 PLUMBING PERMITS \$30,092.50 \$25,000.00 \$25,000.00 SIGN PERMITS \$8,235.00 \$7,000.00 \$8,000.00 FENCE PERMITS \$4,270.00 \$3,500.00 \$3,000.00 REINSPECTION FEES \$150.00 \$100.00 \$350.00 COURT FINES \$584,559.32 \$600,000.00 \$750,000.00 EXCAVATION PERMITS - OTHERS \$30,809.34 \$15,000.00 \$5,160.00 EXCAVATION PERMITS - UTILITIE \$0.00 \$0.00 \$6,840.00 SITE/GRADING PERMITS \$11,564.38 \$0.00 \$11,000.00 SOLICITATION PERMITS \$800.00 \$350.00 \$750.00 MISCELLANEOUS PERMITS \$450.00 \$250.00 \$350.00			· · · · · · · · · · · · · · · · · · ·	, and the second
BUILDING PERMITS \$95,795.00 \$65,000.00 \$75,000.00 CONTRACTED BUILDING PERMITS \$2,090.00 \$0.00 \$1,200.00 MECHANICAL PERMITS \$25,900.00 \$25,000.00 \$25,000.00 DEMOLITION PERMITS \$2,000.00 \$700.00 \$1,000.00 PLUMBING PERMITS \$30,092.50 \$25,000.00 \$25,000.00 SIGN PERMITS \$8,235.00 \$7,000.00 \$8,000.00 FENCE PERMITS \$4,270.00 \$3,500.00 \$3,000.00 REINSPECTION FEES \$150.00 \$100.00 \$350.00 COURT FINES \$584,559.32 \$600,000.00 \$750,000.00 EXCAVATION PERMITS - OTHERS \$30,809.34 \$15,000.00 \$5,160.00 EXCAVATION PERMITS - UTILITIE \$0.00 \$0.00 \$6,840.00 SITE/GRADING PERMITS/FEES \$11,564.38 \$0.00 \$11,000.00 SOLICITATION PERMITS \$800.00 \$350.00 \$750.00 MISCELLANEOUS PERMITS \$450.00 \$250.00 \$350.00 Interest Income BANK ACCOUNT INTEREST \$134,186.68 \$120,000.00		·		
CONTRACTED BUILDING PERMITS \$2,090.00 \$0.00 \$1,200.00 MECHANICAL PERMITS \$25,900.00 \$25,000.00 \$25,000.00 DEMOLITION PERMITS \$2,000.00 \$700.00 \$1,000.00 PLUMBING PERMITS \$30,092.50 \$25,000.00 \$25,000.00 SIGN PERMITS \$8,235.00 \$7,000.00 \$8,000.00 FENCE PERMITS \$4,270.00 \$3,500.00 \$3,000.00 REINSPECTION FEES \$150.00 \$100.00 \$350.00 COURT FINES \$584,559.32 \$600,000.00 \$750,000.00 EXCAVATION PERMITS - OTHERS \$30,809.34 \$15,000.00 \$5,160.00 EXCAVATION PERMITS - UTILITIE \$0.00 \$0.00 \$6,840.00 SITE/GRADING PERMITS/FEES \$11,564.38 \$0.00 \$11,000.00 SOLICITATION PERMITS \$800.00 \$350.00 \$750.00 MISCELLANEOUS PERMITS \$450.00 \$250.00 \$350.00 Interest Income BANK ACCOUNT INTEREST \$134,186.68 \$120,000.00 \$165,000.00				
MECHANICAL PERMITS \$25,900.00 \$25,000.00 \$25,000.00 DEMOLITION PERMITS \$2,000.00 \$700.00 \$1,000.00 PLUMBING PERMITS \$30,092.50 \$25,000.00 \$25,000.00 SIGN PERMITS \$8,235.00 \$7,000.00 \$8,000.00 FENCE PERMITS \$4,270.00 \$3,500.00 \$3,000.00 REINSPECTION FEES \$150.00 \$100.00 \$350.00 COURT FINES \$584,559.32 \$600,000.00 \$750,000.00 EXCAVATION PERMITS - OTHERS \$30,809.34 \$15,000.00 \$5,160.00 EXCAVATION PERMITS - UTILITIE \$0.00 \$0.00 \$6,840.00 SITE/GRADING PERMITS/FEES \$11,564.38 \$0.00 \$11,000.00 SOLICITATION PERMITS \$800.00 \$350.00 \$750.00 MISCELLANEOUS PERMITS \$450.00 \$250.00 \$350.00 Interest Income BANK ACCOUNT INTEREST \$134,186.68 \$120,000.00 \$165,000.00				
DEMOLITION PERMITS \$2,000.00 \$700.00 \$1,000.00 PLUMBING PERMITS \$30,092.50 \$25,000.00 \$25,000.00 SIGN PERMITS \$8,235.00 \$7,000.00 \$8,000.00 FENCE PERMITS \$4,270.00 \$3,500.00 \$3,000.00 REINSPECTION FEES \$150.00 \$100.00 \$350.00 COURT FINES \$584,559.32 \$600,000.00 \$750,000.00 EXCAVATION PERMITS - OTHERS \$30,809.34 \$15,000.00 \$5,160.00 EXCAVATION PERMITS - UTILITIE \$0.00 \$0.00 \$6,840.00 SITE/GRADING PERMITS/FEES \$11,564.38 \$0.00 \$11,000.00 SOLICITATION PERMITS \$800.00 \$350.00 \$750.00 MISCELLANEOUS PERMITS \$450.00 \$250.00 \$350.00 Interest Income BANK ACCOUNT INTEREST \$134,186.68 \$120,000.00 \$165,000.00				
PLUMBING PERMITS \$30,092.50 \$25,000.00 \$25,000.00 SIGN PERMITS \$8,235.00 \$7,000.00 \$8,000.00 FENCE PERMITS \$4,270.00 \$3,500.00 \$3,000.00 REINSPECTION FEES \$150.00 \$100.00 \$350.00 COURT FINES \$584,559.32 \$600,000.00 \$750,000.00 EXCAVATION PERMITS - OTHERS \$30,809.34 \$15,000.00 \$5,160.00 EXCAVATION PERMITS - UTILITIE \$0.00 \$0.00 \$6,840.00 SITE/GRADING PERMITS/FEES \$11,564.38 \$0.00 \$11,000.00 SOLICITATION PERMITS \$800.00 \$350.00 \$750.00 MISCELLANEOUS PERMITS \$450.00 \$250.00 \$350.00 Interest Income \$134,186.68 \$120,000.00 \$165,000.00				
SIGN PERMITS \$8,235.00 \$7,000.00 \$8,000.00 FENCE PERMITS \$4,270.00 \$3,500.00 \$3,000.00 REINSPECTION FEES \$150.00 \$100.00 \$350.00 COURT FINES \$584,559.32 \$600,000.00 \$750,000.00 EXCAVATION PERMITS - OTHERS \$30,809.34 \$15,000.00 \$5,160.00 EXCAVATION PERMITS - UTILITIE \$0.00 \$0.00 \$6,840.00 SITE/GRADING PERMITS/FEES \$11,564.38 \$0.00 \$11,000.00 SOLICITATION PERMITS \$800.00 \$350.00 \$750.00 MISCELLANEOUS PERMITS \$450.00 \$250.00 \$350.00 Interest Income \$134,186.68 \$120,000.00 \$165,000.00				, and the second
FENCE PERMITS \$4,270.00 \$3,500.00 \$3,000.00 REINSPECTION FEES \$150.00 \$100.00 \$350.00 COURT FINES \$584,559.32 \$600,000.00 \$750,000.00 EXCAVATION PERMITS - OTHERS \$30,809.34 \$15,000.00 \$5,160.00 EXCAVATION PERMITS - UTILITIE \$0.00 \$0.00 \$6,840.00 SITE/GRADING PERMITS/FEES \$11,564.38 \$0.00 \$11,000.00 SOLICITATION PERMITS \$800.00 \$350.00 \$750.00 MISCELLANEOUS PERMITS \$450.00 \$250.00 \$350.00 Interest Income \$134,186.68 \$120,000.00 \$165,000.00				
REINSPECTION FEES \$150.00 \$100.00 \$350.00 COURT FINES \$584,559.32 \$600,000.00 \$750,000.00 EXCAVATION PERMITS - OTHERS \$30,809.34 \$15,000.00 \$5,160.00 EXCAVATION PERMITS - UTILITIE \$0.00 \$0.00 \$6,840.00 SITE/GRADING PERMITS/FEES \$11,564.38 \$0.00 \$11,000.00 SOLICITATION PERMITS \$800.00 \$350.00 \$750.00 MISCELLANEOUS PERMITS \$450.00 \$250.00 \$350.00 Interest Income \$134,186.68 \$120,000.00 \$165,000.00				
COURT FINES \$584,559.32 \$600,000.00 \$750,000.00 EXCAVATION PERMITS - OTHERS \$30,809.34 \$15,000.00 \$5,160.00 EXCAVATION PERMITS - UTILITIE \$0.00 \$0.00 \$6,840.00 SITE/GRADING PERMITS/FEES \$11,564.38 \$0.00 \$11,000.00 SOLICITATION PERMITS \$800.00 \$350.00 \$750.00 MISCELLANEOUS PERMITS \$450.00 \$250.00 \$350.00 Interest Income \$134,186.68 \$120,000.00 \$165,000.00		·		·
EXCAVATION PERMITS - OTHERS \$30,809.34 \$15,000.00 \$5,160.00 EXCAVATION PERMITS - UTILITIE \$0.00 \$0.00 \$6,840.00 SITE/GRADING PERMITS/FEES \$11,564.38 \$0.00 \$11,000.00 SOLICITATION PERMITS \$800.00 \$350.00 \$750.00 MISCELLANEOUS PERMITS \$450.00 \$250.00 \$350.00 Interest Income BANK ACCOUNT INTEREST \$134,186.68 \$120,000.00 \$165,000.00				
EXCAVATION PERMITS - UTILITIE \$0.00 \$0.00 \$6,840.00 SITE/GRADING PERMITS/FEES \$11,564.38 \$0.00 \$11,000.00 SOLICITATION PERMITS \$800.00 \$350.00 \$750.00 MISCELLANEOUS PERMITS \$450.00 \$250.00 \$350.00 Interest Income BANK ACCOUNT INTEREST \$134,186.68 \$120,000.00 \$165,000.00				
SITE/GRADING PERMITS/FEES \$11,564.38 \$0.00 \$11,000.00 SOLICITATION PERMITS \$800.00 \$350.00 \$750.00 MISCELLANEOUS PERMITS \$450.00 \$250.00 \$350.00 Interest Income BANK ACCOUNT INTEREST \$134,186.68 \$120,000.00 \$165,000.00		. ,	·	, and the second
SOLICITATION PERMITS \$800.00 \$350.00 \$750.00 MISCELLANEOUS PERMITS \$450.00 \$250.00 \$350.00 Interest Income BANK ACCOUNT INTEREST \$134,186.68 \$120,000.00 \$165,000.00		· ·		·
MISCELLANEOUS PERMITS \$450.00 \$250.00 \$350.00 Interest Income BANK ACCOUNT INTEREST \$134,186.68 \$120,000.00 \$165,000.00				
Interest Income \$134,186.68 \$120,000.00 \$165,000.00				
BANK ACCOUNT INTEREST \$134,186.68 \$120,000.00 \$165,000.00		\$.23.00	\$200.00	\$220.30
		\$134 186 68	\$120,000,00	\$165,000,00
\$125,000.00 \$175,000.00 \$175,000.00				, and the second
FED ASSET SEIZURE ACCT INT \$3,674.80 \$0.00 \$0.00	FED ASSET SEIZURE ACCT INT			,

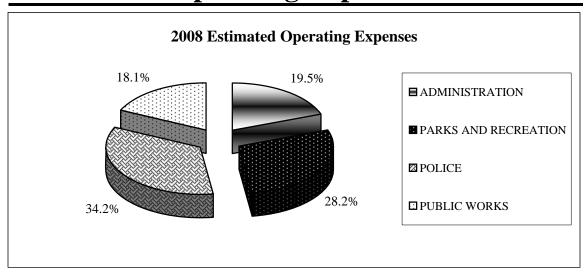
	2006 Total	2007 Total	2008 Total
Operating Revenues	Revenue Actual	Revenue Budget	Revenue
			Projected
POST FUNDS ACCOUNT INTEREST	\$1,767.37	\$0.00	\$0.00
Miscellaneous			
INSURANCE/DAMAGE REIMB	\$108,839.77	\$0.00	\$0.00
RENT INCOME	\$19,600.00	\$20,800.00	\$20,800.00
SALE OF SURPLUS PROPERTY	\$4,008.40	\$3,500.00	\$2,500.00
HISTORY BOOK SALES/ROYALTIE	\$1,530.08	\$1,500.00	\$250.00
NSF CK/ADMIN SERVICE CHARGE	\$1,913.33	\$2,500.00	\$2,700.00
TDD COLLECTION FEES	\$1,439.36	\$1,330.00	\$1,400.00
PREVIOUS YEARS WRITE-OFFS	\$10,927.33	\$0.00	\$0.00
CURRENT YEAR WRITE-OFFS	(\$53.06)	\$0.00	\$0.00
MISCELLANEOUS	\$4,880.30	\$3,500.00	\$5,000.00
ZONING MAPS/BOOKS	\$37.50	\$25.00	\$25.00
SEWER LATERAL ADMIN FEES	\$26,836.32	\$27,024.00	\$30,770.00
STREETLIGHT OPERATIONS CONT	\$1,479.72	\$0.00	\$0.00
TREE DONATIONS	\$4,505.66	\$0.00	\$0.00
Police Services			
MISCELLANEOUS GRANTS	\$10,918.83	\$0.00	\$0.00
BOND PROCESSING FEES	\$0.00	\$0.00	\$2,700.00
FALSE ALARM FINES	\$8,575.00	\$9,500.00	\$5,000.00
POLICE REPORTS	\$6,161.48	\$8,000.00	\$4,000.00
POLICE RECORD CHECKS	\$240.00	\$250.00	\$275.00
POLICE TRAINING FEE	\$10,196.40	\$11,500.00	\$12,500.00
FINGERPRINTING - N/R	\$1,455.00	\$1,000.00	\$1,500.00
FED ASSET SEIZURE SHARING	\$30,764.88	\$0.00	\$0.00
POST FUNDS	\$6,424.56	\$0.00	\$0.00
INMATE SECURITY FUNDS	\$9,312.00	\$0.00	\$0.00
CHARITY FUNDRAISER	\$0.00	\$0.00	\$5,000.00
COMMUNICATIONS - MANCHESTE	\$200,916.00	\$205,790.00	\$201,237.00
POLICE SERVICES - CLARKSON VL	\$340,998.00	\$364,201.00	\$0.00
POLICE SERVICES - ROCKWOOD	\$90,430.06	\$98,312.00	\$47,051.00
MISCELLANEOUS OT REIMBURSE	\$0.00	\$0.00	\$0.00
Aquatic Center Revenues			
RESIDENT ADULT DAILY FEES	\$23,888.00	\$23,000.00	\$23,000.00
RESIDENT CHILD DAILY FEES	\$34,250.00	\$34,000.00	\$37,000.00
NON-RES DAILY FEES	\$230,816.00	\$220,000.00	\$200,000.00
RESIDENT INDV POOL PASS	\$5,285.00	\$5,200.00	\$4,500.00
RESIDENT SINGLE+ONE POOL PAS	\$830.00	\$1,000.00	\$1,500.00
NON-RES SINGLE+ONE POOL PASS	\$0.00	\$0.00	\$1,240.00
NON-RES INDV POOL PASS	\$4,281.00	\$4,000.00	\$4,000.00
RESIDENT SNR COUPLE POOL PAS	\$125.00	\$125.00	\$125.00
NON-RES SNR COUPLE POOL PASS	\$150.00	\$150.00	\$150.00
RESIDENT FAMILY POOL PASS	\$64,650.00	\$64,000.00	\$62,000.00
NON-RES FAMILY POOL PASS	\$27,614.00	\$27,000.00	\$25,530.00
POINTE PLUS RES YOUTH PASS	\$119.73	\$120.00	\$200.00

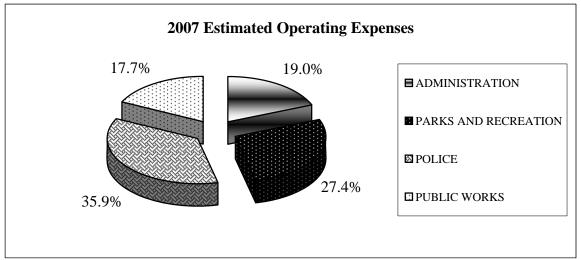
	2006 Total	2007 Total	2008 Total
Operating Revenues	Revenue Actual	Revenue Budget	Revenue
			Projected
POINTE PLUS N/R YOUTH PASS	\$0.00	\$100.00	\$70.00
POINTE PLUS RES ADULT PASS	\$1,108.99	\$1,000.00	\$900.00
POINTE PLUS N/R ADULT PASS	\$157.50	\$150.00	\$150.00
POINTE PLUS RES SENIOR PASS	\$404.80	\$300.00	\$300.00
POINTE PLUS N/R SENIOR PASS	\$105.00	\$100.00	\$100.00
POINTE PLUS RES SNR CPLE PASS	\$694.33	\$450.00	\$1,000.00
POINTE PLUS N/R SNR CPLE PASS	\$142.50	\$150.00	\$150.00
POINTE PLUS RES SINGLE+1 PASS	\$856.00	\$400.00	\$600.00
POINTE PLUS N/R SINGLE+1 PASS	\$589.09	\$500.00	\$500.00
POINTE PLUS RES FAMILY PASS	\$25,267.84	\$22,500.00	\$22,000.00
POINTE PLUS N/R FAMILY PASS	\$17,057.20	\$16,000.00	\$14,000.00
JUNIOR GOLF/SWIM PASS - RES	\$50.00	\$50.00	\$150.00
JUNIOR GOLF/SWIM PASS - N/R	\$200.00	\$200.00	\$275.00
ELLISVILLE SWIM PASSES	\$18,658.50	\$24,500.00	\$0.00
SWIM LESSONS	\$3,416.75	\$3,500.00	\$3,500.00
AQUA FITNESS	\$873.00	\$1,000.00	\$1,500.00
POOL PROGRAMS	\$95.00	\$500.00	\$1,000.00
SWIM TEAM	\$16,855.00	\$17,500.00	\$18,000.00
CONCESSIONS	\$156,815.50	\$155,000.00	\$158,000.00
SODA MACHINE REVENUE	\$264.00	\$275.00	\$0.00
RENTAL FEES	\$5,756.00	\$5,000.00	\$7,000.00
PARTY RENTAL FEES	\$9,533.60	\$9,500.00	\$9,250.00
ITEMS FOR RESALE	\$0.00	\$100.00	\$100.00
RECEIPTS OVERAGES/(SHORTAGE	(\$65.04)	\$0.00	\$0.00
Golf Course Revenues			
RESIDENT GREENS FEES	\$150,775.00	\$145,000.00	\$145,000.00
NON-RESIDENT GREENS FEES	\$324,979.00	\$315,000.00	\$315,000.00
TOURNAMENT GREENS FEES	\$2,620.00	\$5,000.00	\$5,000.00
PERMANENT TEE TIMES	\$2,170.00	\$2,000.00	\$2,000.00
GOLF CARTS	\$122,196.00	\$119,000.00	\$119,000.00
PULL CARTS	\$6,740.00	\$6,500.00	\$6,500.00
GOLF CARTS - TOURNAMENTS	\$1,817.50	\$2,000.00	\$2,000.00
JUNIOR GOLF/SWIM PASS - RES	\$175.00	\$200.00	\$200.00
JUNIOR GOLF/SWIM PASS - N/R	\$350.00	\$350.00	\$350.00
Pro Shop Revenues			
SODA FOUNTAIN SALES	\$16,382.04	\$16,200.00	\$17,000.00
ON COURSE SODA MACHINE SALE	\$5,379.00	\$5,000.00	\$5,000.00
BEER SALES	\$30,975.00	\$28,000.00	\$30,000.00
DELI SALES	\$7,547.52	\$6,500.00	\$6,500.00
SNACK SALES	\$5,057.89	\$6,000.00	\$6,000.00
FOOD/BEVERAGES - TOURNAMEN	\$727.50	\$2,000.00	\$2,000.00
MISC TOURNAMENT REVENUES	\$2,880.00	\$2,500.00	\$5,000.00
Golf Club Revenues		,	· · ·
BEVERAGE SALES	\$26,047.75	\$25,000.00	\$25,000.00

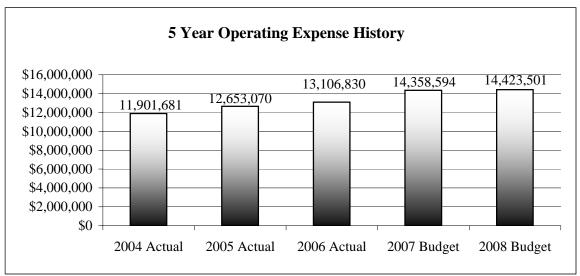
Operating Revenues	2006 Total Revenue Actual	2007 Total Revenue Budget	2008 Total Revenue
			Projected
RENTAL FEES	\$32,250.00	\$30,000.00	\$30,000.00
Community Center Revenues			
DONATIONS	\$1,000.00	\$3,000.00	\$0.00
RESIDENT DAILY FEES	\$37,267.00	\$35,000.00	\$37,000.00
N/RESIDENT DAILY FEES	\$95,687.00	\$90,000.00	\$92,000.00
PUNCH CARD - RESIDENT	\$50,469.00	\$50,000.00	\$50,000.00
PUNCH CARD - NON-RESIDENT	\$49,290.00	\$47,000.00	\$44,000.00
RESIDENT PASSES	\$406,091.09	\$375,000.00	\$380,000.00
NON-RESIDENT PASSES	\$198,266.20	\$175,000.00	\$178,000.00
POINTE PLUS RES YOUTH PASS	\$229.58	\$170.00	\$180.00
POINTE PLUS N/R YOUTH PASS	\$0.00	\$150.00	\$292.00
POINTE PLUS RES ADULT PASS	\$2,313.32	\$2,100.00	\$2,100.00
POINTE PLUS N/R ADULT PASS	\$577.02	\$600.00	\$473.00
POINTE PLUS RES SNR PASS	\$530.00	\$400.00	\$400.00
POINTE PLUS N/R SNR PASS	\$245.00	\$300.00	\$315.00
POINTE PLUS RES SNR CPLE PASS	\$1,772.83	\$900.00	\$2,500.00
POINTE PLUS N/R SNR CPLE PASS	\$609.84	\$550.00	\$475.00
POINTE PLUS RES SINGLE+1 PASS	\$742.00	\$450.00	\$3,500.00
POINTE PLUS N/R SINGLE+1 PASS	\$1,190.45	\$1,000.00	\$1,215.00
POINTE PLUS RES FAMILY PASS	\$57,833.37	\$55,000.00	\$55,000.00
POINTE PLUS N/R FAMILY PASS	\$38,060.31	\$36,000.00	\$28,000.00
SWIM LESSONS	\$56,538.97	\$50,000.00	\$30,000.00
LIFEGUARD CERT FEES	\$2,392.50	\$3,000.00	\$1,000.00
AQUA FITNESS	\$45,125.83	\$40,000.00	\$40,000.00
INDOOR POOL SPECIAL PROGRAM	\$1,490.50	\$1,200.00	\$1,000.00
PROGRAM FEES	\$104,240.38	\$115,000.00	\$125,000.00
SENIOR PROGRAM FEES	\$0.00	\$18,000.00	\$18,000.00
N/R PROGRAM FEES	\$39,074.07	\$30,500.00	\$35,000.00
NRM PROGRAM FEES	\$6,135.50	\$5,000.00	\$7,500.00
BABYSITTING	\$13,861.20	\$14,500.00	\$14,500.00
SUMMER CAMP FEES	\$45,928.50	\$46,000.00	\$43,100.00
N/R SUMMER CAMP FEES	\$11,425.00	\$11,000.00	\$8,935.00
NRM SUMMER CAMP FEES	\$2,620.00	\$2,600.00	\$1,430.00
PERSONAL TRAINER	\$25,254.00	\$22,000.00	\$22,000.00
SPINNING CLASS FEES	\$0.00	\$0.00	\$26,400.00
CONCESSIONS	\$12,623.04	\$15,000.00	\$6,000.00
SODA MACHINE REVENUE	\$13,981.65	\$15,000.00	\$16,000.00
VENDING MACHINES REVENUE	\$3,676.96	\$4,000.00	\$3,500.00
RENTAL FEES	\$26,992.24	\$26,500.00	\$26,500.00
RESIDENT BIRTHDAY PARTIES	\$8,319.21	\$8,300.00	\$10,000.00
N/RES BIRTHDAY PARTIES	\$20,271.90	\$18,000.00	\$20,000.00
LOCK-INS	\$11,580.00	\$10,000.00	\$10,000.00
ID FEES	\$18,384.00	\$20,000.00	\$20,000.00
ITEMS FOR RESALE	\$118.75	\$115.00	\$115.00

Operating Revenues	2006 Total Revenue Actual	2007 Total Revenue Budget	2008 Total Revenue Projected
RECEIPTS OVERAGES/(SHORTAGE	\$276.02	\$0.00	\$0.00
MISCELLANEOUS	\$914.45	\$75.00	\$75.00
Recreation Revenues			
RESIDENTIAL TREE COST SHARE	\$0.00	\$0.00	\$1,000.00
PAVILION RENTALS	\$6,870.00	\$6,400.00	\$9,500.00
BALLFIELD RENTALS	\$0.00	\$1,080.00	\$1,080.00
BANDWAGON RENTALS	\$4,950.00	\$5,000.00	\$5,000.00
ART COMMISSION FUNDS	\$230.00	\$0.00	\$0.00
BALLWIN DAYS	\$81,739.48	\$75,000.00	\$78,000.00
Intergovernmental Revenues			
SALES TAX - VEHICLES	\$197,264.49	\$200,000.00	\$280,000.00
CIGARETTE TAX	\$110,110.14	\$110,000.00	\$106,000.00
SEWER LATERAL FEES	\$298,676.40	\$272,976.00	\$295,000.00
MOTOR VEHICLE FEES	\$221,246.87	\$223,000.00	\$180,000.00
COUNTY ROAD TAX	\$496,569.04	\$440,000.00	\$440,000.00
Total Operating Revenues	\$14,178,853	\$14,226,618	\$14,012,883

Operating Expenses



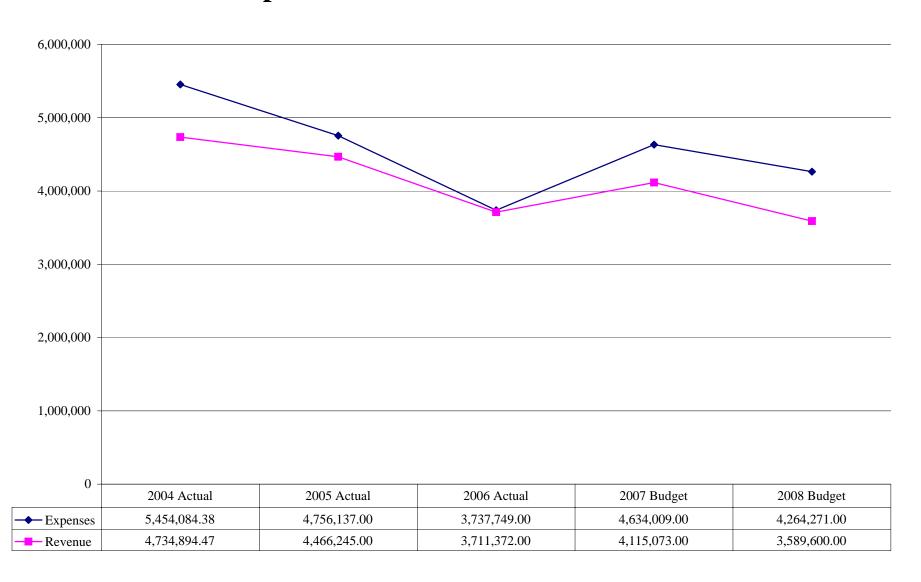




Expenditure Operating Budget 2008

Operating Expenditures	2006 Total Expenditure Actual	2007 Total Expenditure Budget	2008 Total Expenditure Projected
PERSONNEL COSTS			
SALARIES	\$7,667,048	\$8,237,059	\$8,217,359
BENEFITS	\$2,099,072	\$2,313,406	\$2,345,038
Personnel Costs	\$9,766,119	\$10,550,465	\$10,562,397
OPERATING COSTS			
TRAVEL & TRAINING	\$41,688	\$62,380	\$59,585
UTILITIES	\$335,162	\$384,725	\$401,986
COMMUNICATIONS	\$80,642	\$80,027	\$80,938
EQUIPMENT RENTALS	\$13,186	\$16,335	\$10,235
EXTERNAL PUBLIC RELATIONS	\$42,502	\$43,910	\$35,635
INTERNAL PUBLIC RELATIONS	\$1,899	\$3,150	\$3,800
INSURANCES	\$144,768	\$228,802	\$203,999
ADVERTISING	\$8,509	\$10,900	\$11,500
EQUIPMENT MAINTENANCE	\$175,398	\$194,820	\$216,645
OPERATING SUPPLIES	\$447,319	\$523,320	\$500,180
DUES & SUBSCRIPTIONS	\$23,140	\$27,505	\$27,568
VEHICLE MAINTENANCE	\$270,081	\$272,043	\$264,103
CONSTR. & MAINT. SERVICES	\$290,936	\$344,244	\$368,190
CONTRACTUAL SERVICES	\$907,277	\$1,042,254	\$1,096,062
OTHER EXPENSES	\$365,111	\$310,743	\$331,335
CONTINGENCY	\$121,626	\$131,351	\$132,870
EQUIPMENT PURCHASES < \$5000	\$71,466	\$131,620	\$116,473
Operating Costs	\$3,340,710	\$3,808,129	\$3,861,104
Total Operating Expenses	\$13,106,830	\$14,358,594	\$14,423,501

Capital and Parks Funds 2004-2008



Capital Budget 2008

REVENUES

ADMINISTRATION \$1,365,000 PARKS AND RECREATION \$1,244,600

POLICE \$0

PUBLIC WORKS \$980,000

TOTAL: \$3,589,600

EXPENSES

ADMINISTRATION \$725,135

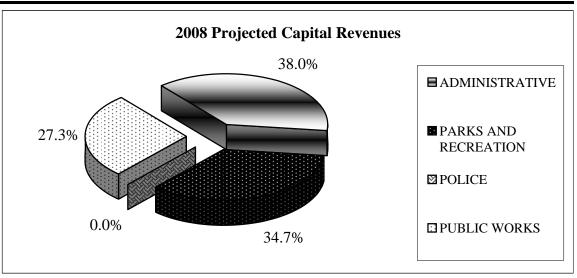
PARKS AND RECREATION \$1,335,935

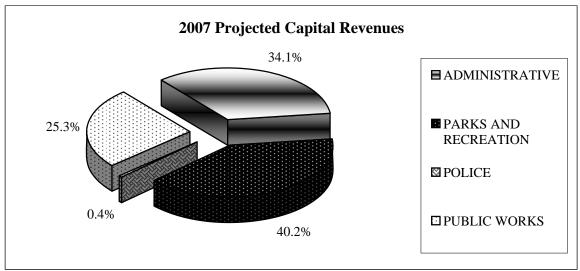
POLICE \$96,865

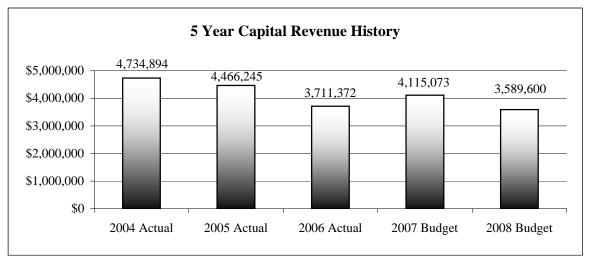
PUBLIC WORKS \$2,106,336

TOTAL: \$4,264,271

Capital Revenues







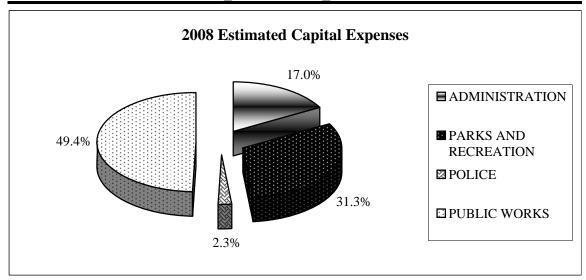
Revenue Capital Budget 2008

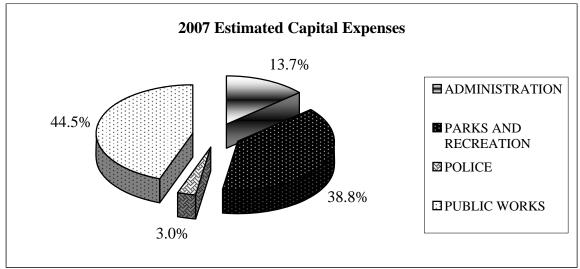
Capital Revenues	2006 Total Revenue	2007 Total Revenue	2008 Total Revenue
-	Actual	Budget	Projected
ADMINISTRATIVE REVENUES			
SALES TAX	\$1,120,665	\$1,200,000	\$1,175,000
TIF 2A SALES TAX	\$124,926	\$132,000	\$125,000
BANK ACCOUNT INTEREST	\$34,604	\$25,000	\$40,000
CAPITAL INVESTMENT INCOME	\$6,416	\$5,000	\$5,000
WESTGLEN VILLAGE ASSESSMENT	\$157	\$0	\$0
SALE OF CAPITAL ASSETS	\$21,991	\$26,000	\$20,000
MISCELLANEOUS CAPITAL REVEN	\$22,130	\$0	\$0
STREETLIGHT ESCROW UTILIZED	\$0	\$14,193	\$0
PARKS REVENUES			
PARKS SALES TAX *	\$976,584	\$1,175,000	\$982,000
TIF 2A PARKS SALES TAX	\$155,412	\$160,000	\$154,000
PARKS DONATIONS	\$7,000	\$10,000	\$5,000
RECREATION CONTRIBUTIONS	\$117,207	\$50,000	\$75,000
MISC PARKS GRANTS	\$14,292	\$244,880	\$5,600
MISCELLANEOUS	\$30,531	\$0	\$0
MISC PARKS ESCROW UTILIZED	\$0	\$0	\$0
BOND INTEREST INCOME	\$14,500	\$14,000	\$23,000
POLICE REVENUES			
INSURANCE REIMBURSEMENTS	\$8,718	\$0	\$0
POLICE SERVICES-CLARKSON VAL	\$18,000	\$18,000	\$0
PUBLIC WORKS REVENUES			
COUNTY ROAD TAX *	\$78,996	\$80,000	\$80,000
MOTOR FUEL TAX	\$895,943	\$885,000	\$900,000
MISC PW REVENUE	\$0	\$0	\$0
SIDEWALK CONTRIBUTIONS	\$63,299	\$0	\$0
SIDEWALK ESCROW UTILIZED	\$0	\$16,000	\$0
STORMWATER GRANTS	\$0	\$60,000	\$0
UTILIZED FUND BALANCE			
UTILIZED FUND BALANCE	\$0	\$0	\$0
Total Capital Revenues	\$3.711.372	\$4.115.073	\$3.589.600

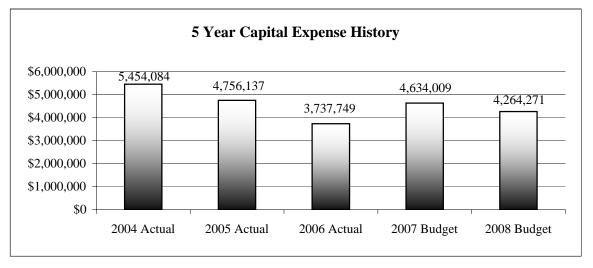
^{*} Partial Revenues transfered to Operating

^{**} Partial Revenues transfered from Operating

Capital Expenses







Expenditure Capital Budget 2008

Capital Expenses	2006 Total Expense	2007 Total Expense	2008 Total Expense
	Actual	Budget	Projected
ADMINISTRATION			
STUDY/CONSULTING SERVICES	\$82,530	\$34,000	\$0
AUTOMOBILES	\$0	\$0	
STREETLIGHTS	\$7,520	\$20,000	
FURNITURE	\$0	\$5,000	\$0
BLDG CONSTRUCT/REMODEL	\$11,381	\$35,000	\$550,000
STUDY/CONSULTING SERVICES	\$1,585	\$0	\$0
LAND ACQUISITION	\$51,191	\$0	\$0
LAND ACQUISITION FROM RESERV	\$66,965	\$0	\$0
CONTINGENCY	\$0	\$400,000	\$87,500
TIF MUNICIPAL REVENUE FUNDING	\$41,609	\$23,176	\$31,435
SOFTWARE	\$7,830	\$65,000	\$0
HARDWARE	\$26,504	\$45,100	\$56,200
SOFTWARE	\$0	\$7,200	\$0
PARKS AND RECREATION			
TRUCKS	\$16,218	\$19,000	\$0
HEAVY EQUIPMENT	\$32,103	\$13,500	\$0
BLDG CONSTRUCT/REMODEL	\$25,998	\$25,000	\$37,000
N BALLWIN PARK IMPROVEMENTS	\$0	\$55,000	\$0
VLASIS PARK IMPROVEMENTS	\$8,000	\$200,877	\$0
STREET TREES	\$0	\$0	\$5,600
SIGNAGE	\$8,433	\$42,500	\$0
MISC GROUNDS IMPROVEMENTS	\$13,982	\$28,500	\$0
STUDY/CONSULTING SERVICES	\$4,425	\$0	\$0
CONTINGENCY	\$10,996	\$40,000	\$67,658
TIF MUNICIPAL REVENUE FUNDING	\$53,979	\$23,176	\$31,435
MOWERS	\$22,665	\$50,000	\$0
GOLF CARTS	\$8,250	\$10,000	\$15,000
SIGNAGE	\$0	\$0	\$12,000
MISC GROUNDS IMPROVEMENTS	\$64,560	\$51,600	\$116,000
STUDY/CONSULTING SERVICES	\$1,340	\$0	\$0
SIGNAGE	\$0	\$15,500	\$0
BLDG EQUIP & FIXTURES	\$0	\$0	\$16,000
AQUATIC CTR IMPROVEMENTS	\$9,165	\$32,500	\$0
2002 DEBT RETIREMENT	\$733,611	\$734,511	\$500,000
2002 DEBT RETIREMENT INTEREST	\$0	\$0	\$234,961
BLDG EQUIP & FIXTURES	\$940	\$8,500	\$0

	2006 Total	2007 Total	2008 Total
Capital Expenses	Expense	Expense	Expense
Capital Expenses	Actual	Budget	Projected
FITNESS EQUIPMENT	\$0	\$0	\$14,700
MISC EQUIP \$5000-\$10000	\$4,975	\$16,000	\$0
BLDG EQUIP & FIXTURES	\$0	\$30,400	\$0
BLDG CONSTRUCT/REMODEL	\$20,087	\$153,060	\$16,000
PATH/PARKING LOT IMPROVEMEN	\$0	\$0	\$9,000
SIGNAGE	\$0	\$0	\$12,000
1992 DEBT RETIREMENT	\$249,040	\$249,637	\$199,200
1992 DEBT RETIREMENT INTEREST	\$0	\$0	\$49,381
POLICE			
AUTOMOBILES	\$92,694	\$108,120	\$96,865
TRAILERS	\$16,745	\$0	\$0
MISC EQUIP \$5000-\$10000	\$0	\$7,834	\$0
RADIO SYSTEMS	\$9,800	\$0	\$0
FURNITURE	\$28,072	\$0	\$0
AUTOMOBILES	\$0	\$11,000	\$0
MISC EQUIP OVER \$10000	\$0	\$10,200	\$0
PUBLIC WORKS			
SIDEWALK ESCROW EXPENSE	\$0	\$16,000	\$52,000
HEAVY EQUIPMENT	\$16,451	\$0	\$27,000
ASPHALT OVERLAY	\$714,922	\$351,500	\$220,536
MICROSURFACING	\$43,952	\$127,700	\$0
SLAB REPLACEMENT	\$0	\$0	\$0
CURBS & GUTTERS	\$76,752	\$74,000	\$52,000
STREET RECONSTRUCTION	\$122,939	\$295,000	\$0
MILL/REPAVE	\$0	\$134,800	\$750,126
CHIP SEAL	\$0	\$28,300	\$0
STUDY/CONSULTING SERVICES	\$0	\$0	\$50,000
CONTRACTURAL SERVICES	\$19,525	\$0	\$0
1992 DEBT RETIREMENT	\$788,628	\$790,518	\$630,800
1992 DEBT RETIREMENT INTEREST	\$0	\$0	\$156,374
PEDESTRIAN WARNING SYSTEM	\$0	\$0	\$8,000
TRUCKS	\$70,359	\$47,500	\$49,000
SALT DOME FINANCING	\$103,019	\$0	\$0
HOLLOWAY RD STORM COVERT	\$0	\$120,000	\$0
MISC EQUIP \$5000-\$10000	\$0	\$12,500	\$0
AUTOMOBILES	\$0	\$18,000	
TRUCKS	\$0	\$0	\$92,000
TRUCKS	\$0	\$18,000	\$0
MISC EQUIP \$5000-\$10000	\$6,985	\$9,300	\$0
MISC EQUIP OVER \$10000	\$41,023	\$0	\$0

Capital Expenses	2006 Total Expense Actual	2007 Total Expense Budget	2008 Total Expense Projected
BLDG CONSTRUCT/REMODEL	\$0	\$0	
CONTINGENCY	\$0	\$20,000	\$18,500
Total Capital Expenses	\$3,737,749	\$4,634,009	\$4,264,271

CITY OF BALLWIN BOND INDEBTEDNESS 2008

GOVERNMENT OBLIGATION BONDS

2008

Original Issue - 1992		\$	12,285,000
	Payments thru 12/31/97:	\$	(1,945,000)
Refunded Amount 7/2/98		\$	10,340,000
	D 12/21/07	ф	(5,005,000)

Payments thru 12/31/07: \$ (5,805,000) **Total Bond Indebtedness 12/31/07:** \$ **4,535,000**

Bond Requirements for 2008:

Principal - 9/2008: \$ 830,000.00 Interest - 3/2008: \$ 102,877.50 Interest - 9/2008: \$ 102,877.50 \$ 1,035,755.00

Total Bond Indebtedness 12/31/08: \$ 3,705,000

DEBT LIMITATIONS

Assessed Valuation - 8/07: \$ 650,835,596

Debt Limit = 10% of Assessed Valuation: \$ 65,083,560

Amount of debt applicable to debt limit: \$ (4,535,000)

Legal Available Debt Limit: \$ 60,548,560

The City of Ballwin currently has one (1) refunded bond issue outstanding (7/2/98), which had an original issue cost of \$12,285,000. The original issue was divided into two (2) parts. One part was in the amount of \$3,000,000 (1992A) and was for the development of a community center, also known as the Pointe at Ballwin Commons. The second was in the amount of of \$9,285,000 (1992B) and was for street and road improvement projects for the following roadways:

Barker Lane, Barton Lane, Brookside Lane, Center Court, Churchill Lane, Coronet Drive, Country Creek Court, Dale Court, Essen Lane, Highview Drive, Hillsdale Drive, Holloway Road, Kent Court, Lakewood Lane, Lock Drive, Maple Lane, Meadowbrook Drive, Mockingbird Lane, Orchard Lane, Parkway Drive, Ramsey Lane & bridge, Rasch Court, Reinke Road, Ries Road, Rethmeier Court, Robin Hill Lane, Sharon Place, Shirley Lane, St. Joseph Drive, Sunnyside Court, Streiff, Warbler Court, White Tree Lane, Windcliffe Drive and Woerther Lane.

Sidewalk, slab, and curb/gutter replacements were included, as well as Old Ballwin Road bridge. As of December 31, 2007, this debt has been reduced to \$4,535,000. The year 2008

Bond Requirement Payments are listed above.

The City's legal debt is limited to ten (10%) percent pf the current assessed valuation of \$650,835,596 which this year equates to \$65,083,560. Subtracting our current outstanding debt of \$4,535,000, the City has an additional available debt capacity of \$60,548,560.

CERTIFICATE OF PARTICIPATION 2008				
A secretic Country				
Aquatic Center				
Original Issue - 8/1/02:	\$	8,210,000.00		
Payments thru 12/31/07:	\$	(2,275,000.00)		
Total C.O.P.S. Debt 12/31/07:	\$	5,935,000.00		
Payments Due in 2008:				
3/1/08 Interest: \$ 117,4	80.63			
9/1/08 Interest/Principal: \$ 117,4	80.63 \$	500,000.00		
Total C.O.P.S. Reduction Requirements for 2008:	\$	734,961.26		
Total C.O.P.S. Indebtedness 12/31/08:	\$	5,435,000.00		

TAX INCREMENT REFUNDING & IMPROVEMENT REVENUE BONDS 2008					
	2008				
Olde Towne Plaza					
Original Issue - 6/1/02:				\$	20,100,000.00
	Payments thru 12/31/07:			\$	(2,230,000.00)
Total TIF Debt 12/31/07:	•			\$	17,870,000.00
	Payments Due in 2008:				
	4/1/08 Interest:	\$	530,725.00		
	10/1/08 Interest/Principal:	\$	530,725.00	\$	695,000.00
Total TIF Reduction Requiren	nents for 2008:			\$	1,756,450.00
Total TIF Indebtedness 12/31/	08:			\$	17,175,000.00
_	REMENTS FOR 2008 (excluding TIF): REMENTS FOR 2008 (including TIF):			\$ \$	1,770,716.26 3,527,166.26

CAPITAL LEASES				
2008				
Fitness Equipment				
Original Lease - 8/15/05			\$	97,266.00
Payments thru 12/31/07:			\$	(74,155.11)
Fotal Capital Lease Debt 12/31/07:				23,110.89
Payments Due in 2008:				
Interest:	\$	510.39		
Principal:	\$	23,110.89		
Total Capital Lease Reduction Requirements for 2008:			\$	23,621.28
Total Capital Lease Indebtedness 12/31/08:			\$	-

TAX INCREMENT FINANCING OVERVIEW OLDE TOWNE PLAZA

The City of Ballwin has one active Tax Increment Financing (TIF) District – Olde Towne Plaza which opened in 2001-2002.

A Redevelopment Plan was adopted in 1999 to establish a retail center with sixteen (16) units available for commercial occupancy on the south side of Manchester Road in downtown Ballwin. Zelman Retail Partners, Inc. submitted a redevelopment proposal for Redevelopment Project 2-A on July 14, 1999. \$13,665,000 of the project's costs was authorized to be covered by TIF bonds. The development agreement was transferred to Regency/DS Ballwin LLC, in June, 2000, and subsequently sold to DLC Management Corporation of Tarrytown, New York, in December, 2002. The development was again sold in April, 2006, to The Bedrin Organization of New Jersey.

The retail center has been 100% occupied until November, 2005. O'Charley's out-parcel closed in mid-November along with five other St. Louis area franchises. Famous Brand Shoes closed their store on June 29, 2007.

The following is a list of Olde Towne occupants:

3 Day Blinds, Inc	Opened 5/6/05
Beauty First	Opened 6/10/02
Check Into Cash	Opened 5/16/05
Clarkson Eyecare	Opened 3/1/04
Famous Brand Shoes	Closed 6/29/07
Fed Ex Kinko's	Opened 9/1/02
HomeGoods	Opened 3/24/02
Lowe's Home Improvement	Opened 3/8/02
Marshall's	Opened 4/18/02
McAlister's Deli	Opened 8/8/02
Nextel	Opened 8/16/02
O'Charley's	Closed 11/05
Sports Clips	Opened 8/2/02
Starbuck's	Opened 8/1/02
SteinMart	Opened 10/15/01
Ultimate Electronics	Opened 12/10/01

The plaza has 265,245 square feet of retail space. The tenant mix is 10% service and 90% retail. The sales tax rate, which includes a \$.25 Transportation Development District (TDD) tax, is 7.325%. This tax is broken down as follows:

State taxes	4.225%
St. Louis County taxes	0.850%
Ballwin Sales taxes	2.000%
Transportation Development District tax	0.250%
Total:	7.325%

The TIF and TDD bond financing was provided by A. G. Edwards. The bond trustee is Commerce Bank of Kansas City. Since its inception, all financial obligations have been met. Based on historical data and economic forecasts, it is expected that this trend will continue in 2008.

While it is certainly disappointing to lose O'Charley's and Famous Brand Shoes, the following reasons give merit to remaining optimistic:

- 1. All of the other original tenants remain in place.
- 2. The last two remaining vacant spaces were leased in 2005.
- 3. The City has completed construction of a major sidewalk project to connect to the plaza along its Manchester Road frontage.
- 4. Local demographics remain strong, and higher fuel prices may encourage a stronger "shop-at-home" attitude.
- 5. The tenant mix (with the exception of Ultimate Electronics) is actually inflation friendly.
- 6. Management incentives are in place to actively encourage aggressive recruitment to fill the vacant spaces.

TIF Budget 2008

REVENUES

ECONOMIC ACTIVITY TAXES (EATs)	\$800,000
PAYMENTS IN LIEU OF TAXES (PILOTs)	\$704,000
TRANSPORTATION DEV DISTRICT (TDD) REVENUES	\$70,000
TRANSPORTATION DEV DISTRICT (TDD) COLLECTION FEES	\$1,400
SPECIAL ALLOCATION ACCOUNT INTEREST	\$3,800
TDD REVENUE ACCOUNT INTEREST	\$88

TOTAL: \$1,579,288

EXPENSES

TDD ADMINISTRATIVE FEES \$8,000

TOTAL: \$8,000

REVENUES OVER EXPENSES: \$1,571,288

OTHER FINANCING SOURCES (USES)

	TOTAL:	(\$1,098,386)
TDD COLLECTION FEES		(\$1,400)
TRANSFERS OUT - (TIF 2-A BOND PAYMENTS)		(\$1,753,450)
TRANSFERS IN (DEBT SERVICE FUND)		\$530,725
TRANSFERS IN (MUNICIPAL REVENUES)		\$125,739

NET CHANGE IN FUND BALANCE: \$472,902

^{*}The 4/08 debt interest payment (\$530,725) was pre-funded in 2007. The 4/09 debt interest payment (\$512,916) should be pre-funded in 2008 only if sufficient monies are available in the Debt Service Fund.